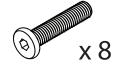
## Assembly Instruction Item# 580 Activity Table



## Hardware



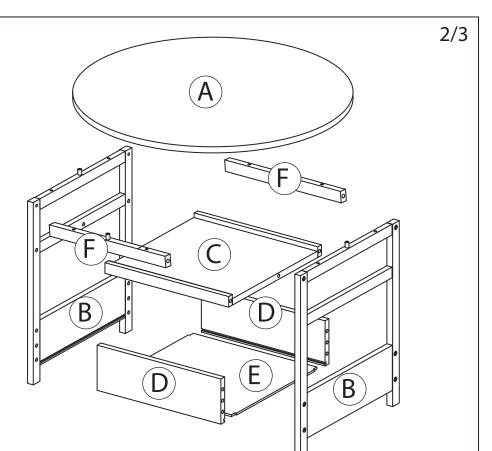
JCA 1/4" x 38



JCB M6 x 30

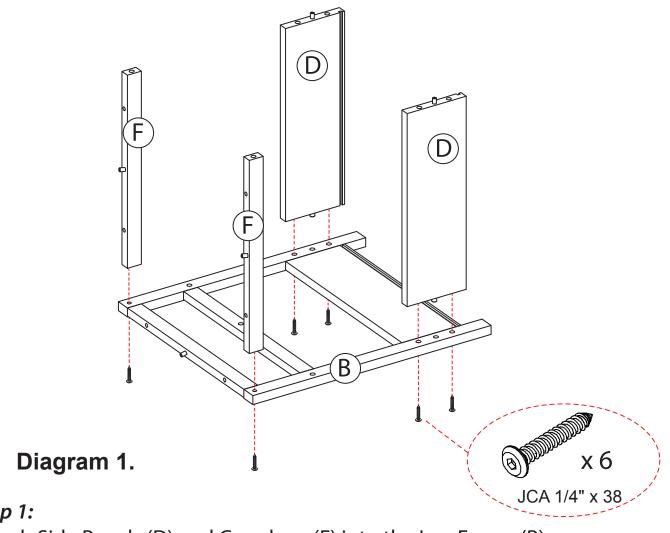


Allen Key

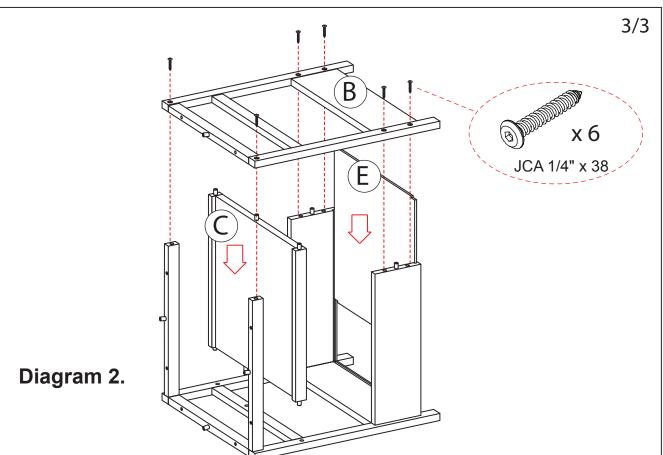


## **Parts List**

Part	Description	Q'ty
Α	Table Top	1 pc.
В	Leg Frame	2 pcs.
C	Shelf	1 pc.
D	Side Panel	2 pcs.
Е	Bottom Plate	1 pc.
F	Crossbar	2 pcs.

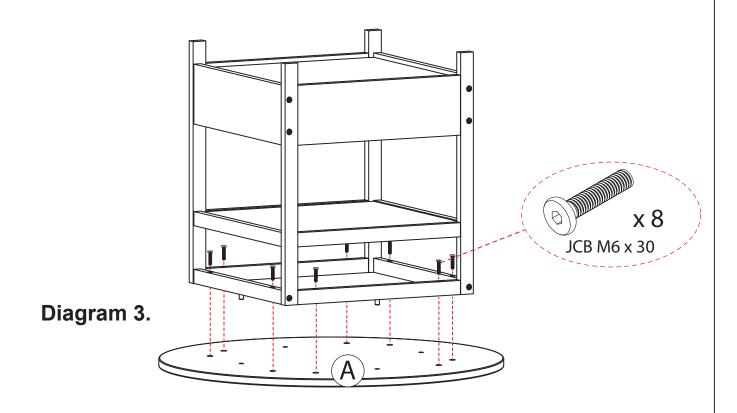


Step 1:
Attach Side Panels (D) and Crossbars (F) into the Leg Frame (B) by using screws JCA 1/4" x 38 as per diagram 1.



## Step 2:

Put the Shelf (C) and insert the Bottom Plate (E) into grooves on the panels. Then attach the Leg Frame (B) into the unit by using screws JCA 1/4" x 38 as per diagram 2.



**Step 3:** Attach the unit into the Table Top (A) by using screws JCB M6 x 30 as per diagram 3.